Electric Fields

Question Paper 1

Level	A Level
Subject	Physics
Exam Board	OCR
Topic	Particles and medical physics
Sub-Topic	Electric Fields
Booklet	Question Paper 1

Time Allowed: 59 minutes

Score: / 49

Percentage: /100

Grade Boundaries:

A*	А	В	С	D	E	U
>85%	'77.5%	70%	62.5%	57.5%	45%	<45%

1	(a)	An electric field always exists around a charged particle.	
		Explain what is meant by an electric field.	
		[1]	
	(b)	State one difference and one similarity between the electric field of a point charge and the gravitational field of a point mass.	
		difference	
		similarity	
		[2]	
(c)	(c)	Fig. 1.1 shows the uniform electric field between two vertical parallel plates A and B .	
		electron	
	Fig. 1.1		
	The potential difference between the plates is 6V. An electron of kinetic energy 4 eV is fired in a direction parallel to the electric field through a tiny hole in plate A .		
		Describe and explain the subsequent motion of the electron in the space between A and B The weight of the electron has negligible effect on its motion between the plates.	

(d) Two different minerals acquire opposite charges when they are crushed into tiny particles. These oppositely charged mineral particles fall from a conveyor belt through the uniform electric field between two vertical parallel plates, as shown in Fig. 1.2.

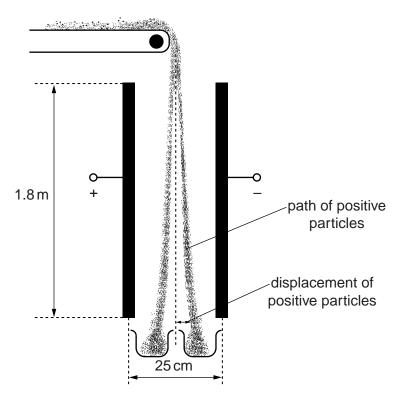


Fig. 1.2

The potential difference across the plates is $60\,\mathrm{kV}$. The separation between the plates is 25 cm and each plate has length 1.8 m. The mineral particles fall through the air between the plates with a terminal velocity of $1.2\,\mathrm{m\,s^{-1}}$. Each mineral particle has a charge of magnitude $1.5\times10^{-13}\,\mathrm{C}$ and a mass of $8.0\times10^{-7}\,\mathrm{kg}$.

(i) Calculate the horizontal electric force experienced by a positively charged mineral particle as it falls between the plates.

force = N [2]

Save My Exams! – The Home of RevisionFor more awesome GCSE and A level resources, visit us at www.savemyexams.co.uk/

(ii) Calculate the horizontal displacement of a positively charged mineral particle after

to air.	r an odgir and cloc	and note of the plate	s. Ignore any horizo	mar arag rerese
		displacement =		m

2 (a) Fig. 1.1 shows a negatively charged metal sphere close to a positively charged metal plate.

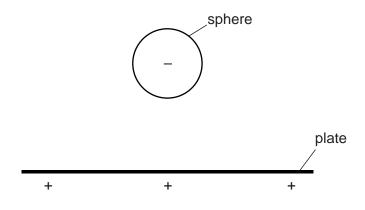


Fig. 1.1

On Fig. 1.1, draw a minimum of five field lines to show the electric field pattern between the plate and the sphere. [2]

(b) Fig. 1.2 shows two positively charged particles A and B.



Fig. 1.2

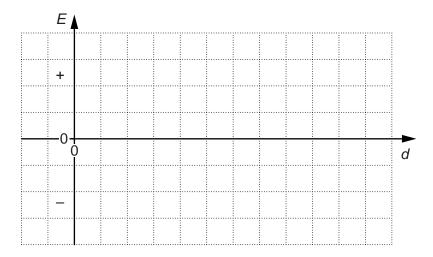


Fig. 1.3

For more awesome GCSE and A level resources, visit us at www.savemyexams.co.uk/

At point **X**, the magnitude of the **resultant** electric field strength due to the particles **A** and **B** is zero. (i) State, with a reason, which of the two particles has a charge of greater magnitude. (ii) On Fig. 1.3 sketch the variation of the resultant electric field strength E with distance d from the particle A. [3] **(c)** Fig. 1.4 shows a stationary positively charged particle. (+)Fig. 1.4 This particle creates both electric and gravitational fields in the space around it. Explain why the ratio of the electric field strength E to the gravitational field strength g at any point around this charge is independent of its distance from the particle.

[Total: 7]

For more awesome GCSE and A level resources, visit us at www.savemyexams.co.uk/

3 Fig. 2.1 shows two identical negatively charged conducting

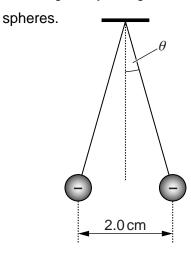


Fig. 2.1

The spheres are tiny and each is suspended from a nylon thread. Each sphere has mass 6.5×10^{-5} kg and charge -2.8×10^{-9} C. The separation between the centres of the spheres is 2.0 cm.

(a) Calculate the number of excess electrons on the surface of each sphere.

number =[1]

(b) Calculate the repulsive electrical force acting on each sphere.

Save My Exams! – The Home of RevisionFor more awesome GCSE and A level resources, visit us at www.savemyexams.co.uk/

(c)	(i)	Each sphere is in equilibrium and experiences three forces. One of the forces acting or each sphere is the electrical force. State the other two forces acting on each sphere.		
		[1]		
	(ii)	Use your knowledge of vectors to determine the angle $\boldsymbol{\theta}$ made by each thread with the vertical.		
		θ =° [3]		
		[Total: 7]		

For more awesome GCSE and A level resources, visit us at www.savemyexams.co.uk/

4	(a)	Define electric field strength.
		[1]

(b) Fig. 3.1 shows two horizontal, parallel metal plates A and B.

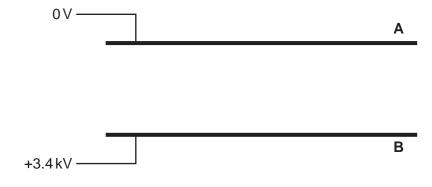


Fig. 3.1

The potential difference across the plates is 3.4 kV and the arrangement provides a uniform electric field between the plates.

On Fig. 3.1 draw at least six lines to represent the electric field between the plates. [2]

(c) A beam of electrons enters between the plates at right angles to the electric field. The horizontal velocity of the electrons is $4.0 \times 10^7 \, \text{m} \, \text{s}^{-1}$. The path of the electrons is shown on Fig. 3.2. The horizontal length of each plate is $0.080 \, \text{m}$ and the separation of the plates is $0.050 \, \text{cm}$. **P** is a point $0.040 \, \text{m}$ from where the beam enters the plates.

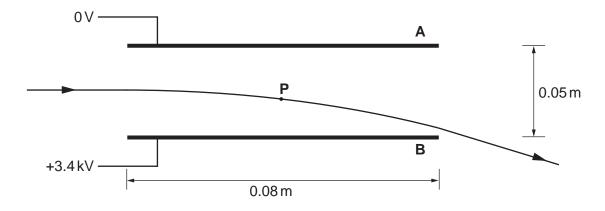


Fig. 3.2

(i) Draw an arrow on Fig. 3.2 to show the direction of the acceleration of an electron at P.

For more awesome GCSE and A level resources, visit us at www.savemyexams.co.uk/

(ii) Show that the acceleration of an electron between the plates is about $1 \times 10^{16} \, \text{m s}^{-2}$.

(iii) Calculate the time taken for an electron on entering the plates to reach P.

[2]

[1]

(iv) Show that the vertical velocity of the electron at **P** is $1.2 \times 10^7 \,\mathrm{m \, s^{-1}}$.

(v) Calculate the magnitude of the resultant velocity of the electron at P.

magnitude of the velocity =
$$m s^{-1}$$
 [2]

(vi) Calculate the kinetic energy of the electron at P.

(vii) On Fig. 3.3 sketch the variation of kinetic energy $E_{\rm k}$ of the electron with the horizontal distance x it travels through the electric field and beyond. No calculations are required.

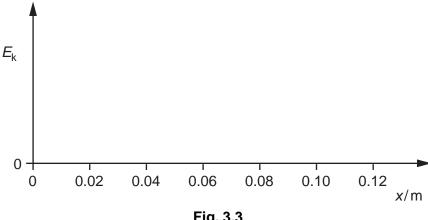


Fig. 3.3

[Total: 15]

A small, charged metal sphere **A** is hung from an insulating string. The charge on **A** is +5.0 nC. Fig. 4.1 shows the effect on **A** when a charged sphere **B** on an insulated rod is positioned close to it. The string makes an angle θ with the vertical.

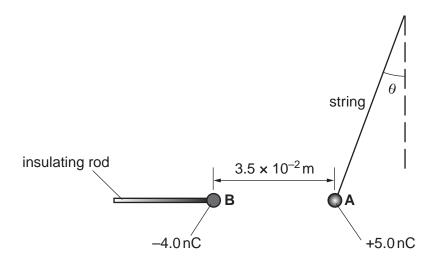


Fig. 4.1

The charge on **B** is $-4.0\,\text{nC}$. The separation between the centres of the two spheres is $3.5\times10^{-2}\,\text{m}$.

(a) Determine the magnitude and direction of the electric field strength at the **midpoint** between the two charged spheres.

(b) Show that the electric force on **A** is 1.5×10^{-4} N.

Save My Exams! – The Home of RevisionFor more awesome GCSE and A level resources, visit us at www.savemyexams.co.uk/

(c)	The mass of sphere A is 4.5×10^{-5} kg. Use the method of resolving vectors or a	vector
	triangle to determine the angle θ made by the string with the vertical.	

$\theta =$	 ° [3	3
	- L	

[Total: 9]